Bakery Aid's gear driven commercial planetary mixers are perfect for any small bakery, restaurant, deli and more. Their heavy duty construction and powerful motor will easily handle any type of mixing task needed with ease. Three fixed speeds and its direct drive 100% gear driven transmission allow the mixers to maintain a consistent mixing speed no matter how much product is in the mixing bowl.

By Unisource

 \mathcal{C}

INTRODUCING

DONUTMATE PLANETARY MIXER

Comes complete with a stainless steel mixing bowl, wire whisk, dough hook and fl at beater attachments. The UNI-BAM-20 and UNI-BAM-30 mixers also have a #12 hub for meat grinding attachments. 120V. 5' long power cord with a NEMA 5-15 plug. This unit is ETL Listed and ETL Sanitation and backed by Bakery Aid's 1 year replace or repair warranty.

Operation

'SLEEP MODE'

TECHNOLO

- Powerful motors
- Direct drive 100% gear driven transmission for consistent mixing speed

n

- Three fixed mixing speeds with easy shift
- Push button On/Off switch
- 60 minute timer

Construction

- Heavy duty construction
- Stainless steel wire safety guard around bowl
- Stainless steel bowl clamps hold mixing bowl securely in place during operation
- Rubber inserts on feet for stability

Attachments

- Includes wire whisk, dough hook and flat beater
- Stainless steel mixing bowl
- UNI-BAM-20 and UNI-BAM-30 feature a #12 hub for meat grinding attachments

Electrical

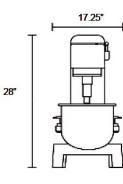
- 120V
- 5' power cord with NEMA 5-15 plug
- Single phase electrical rating

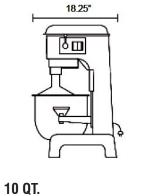


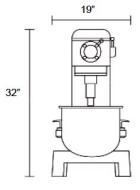


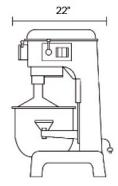




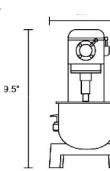


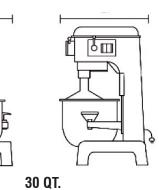






20 QT.





Specifications

| Item Number | Description | Volts | Wattage | Amps | Horsepower | NEMA Plug |
|-------------|------------------------|-------|---------|------|------------|-----------|
| UNI_BAM-10 | Planetary Mixer 10 Qt. | 120V | 600W | 5 | 0.75 HP | 5-15P |
| UNI_BAM-20 | Planetary Mixer 20 Qt. | 120V | 1100W | 9 | 1.5 HP | 5-15P |
| UNI_BAM-30 | Planetary Mixer 30 Qt. | 120V | 1800W | 15 | 2.4 HP | 5-15P |

| Item Number | Dimension | Speeds | RPMs | Hub Attachment | Timer |
|-------------|--------------------------|--------|-------------|----------------|--------------|
| UNI_BAM-10 | 17.25"W x 18.25"D x 28"H | Three | 113/184/341 | N/A | N/A |
| UNI_BAM-20 | 19"W x 22"D x 32"H | Three | 108/199/382 | #12 | 0-60 minutes |
| UNI_BAM30 | 23"W x 27"D x 39.5"H | Three | 84/151/270 | #12 | 0-60 minutes |

Shipping Info

| Item Number | Box Dimensions | Gross Weight | Net Weight |
|-------------|-----------------------------|--------------|------------|
| UNI_BAM-10 | 21.25"W x 19"D x 28"H | 157 lbs | 125 lbs |
| UNI_BAM20 | 24.75"W x 22.25"D x 34.25"H | 250 lbs | 205 lbs |
| UNI_BAM-30 | 28"W x 25.25"D x 44.5"H | 394 lbs | 345 lbs |

Phone: (888) 443-8782 • Fax: (516) 681-0845 • email: info@unisourcefoodequipment.com • www.unisourcefoodequipment.com 1505 Lincoln Ave, Holbrook NY 11741

BAKERY AID INNOVATION™ is constantly engaged in a program of improving our products. Therefore, we reserve the right to change specifications without prior notice. © BAKERY AID INNOVATION™ ™ is a Trademark of Unisource Food equipment, FEB 2017